
Use and Maintenance - BR 755/855

ATTENTION! Do not use the machine before you have read and understood the Instructions for use manual



1. Check battery charge gauge.



2. Check that the drive pedal is responding and all circuit breakers are armed.



3. Check battery cables are well connected together.



4. Recovery tank seal cover must correctly installed and in good condition.




5. Inspect the squeegee blades for cuts or chunks.



6. Install squeegee.



7. Check the height of the squeegee by 8. Open broom door compartment adjusting the castor wheels.



and check presence of ropes or debris that can block it.



9. Check presence of water in the solution tank.



10. If necessary open the solution filter cage and clean the net.



11. Install Brushes.



12. Adjust side skirts height



13. Make sure that deck and squeegee are moving down when pressing the button.



14. Adjust water flow.



15. Adjust detergent flow.



16. In case something does not work enter the Service test mode by pressing the scrub ON switch and the Vacuum switch together and turn on the key. Go through the menu.

If the machine has been used until the Red light illuminates on the battery level indicator on the machine, a full recharge of the batteries (10-12 hours) will be required. Failure to carry out this this procedure may cause damage to the batteries. Charging the batteries after every use is recommended.

PLEASE ENSURE RED SOCKET IS LEFT DISCONNECTED AFTER RECHARGE IF THE MACHINE IS NOT TO BE USED ON A DAILY BASIS



Troubleshooting - BR 755/855

ATTENTION! Do not use the machine before you have read and understood the Instructions for use manual

The machine doesn't work as it should?



1 Check battery charge gauge.



2 Check that the drive pedal is responding and all circuit breakers are armed.




3 Check battery cables are well connected together.



Recovery tank seal cover must correctly installed and in good condition.

The suction doesn't work as it should?



1 Check if the suction hose is correctly installed and cleaned.



2 Open the recovery tank and check if the vacuum grid and gasket are cleaned.



3 Check if squeegee blades are damaged or dirty.




4 Close the recovery tank cover properly and/or verify the gasket wear.

The machine doesn't clean as it should?



1 Check if you have the right water settings.



2 Check if the solution tap is open.



3 Check if the solution filter is cleaned.


The brush don't work as they should?



1 Check if the brush are correctly installed and not worn out.



2 Check if there isn't any brush motor overload i.e. 3 battery Ledsflash simultaneously.



Check if there are external materials avoiding brush rotating.



